

Working with the enabling environment at the national, provincial and community level

WaterAid PNG

Samuel Cleary and Eileen Tugum | 17 November 2015





The CS WASH Fund is supported by the Australian Government and managed by Palladium International Pty Ltd.

What does enabling environment mean? Stand up, introduce yourself to someone new and discuss Inclusive Roles and Cultural responsibilities Legal **Supply Options** Comfortable **Supportive** Organisational Political **Fiscal** Relaxed Shared vision Confident and objective Demand Coordination Informational



Recent history of WASH in PNG

PROGRAM	TIME PERIOD	KEY POINTS
Rural Water Supply Program (EU)	1997 – 2000	 Directed through the government Projects not completed on time, finances not accounted for
Rural Water Supply and Sanitation Project (EU)	2007 – 2012	 Directed through civil society Completed projects that increased access by 4% Recognized that there was a gap once project was completed



Recent history of WASH in PNG

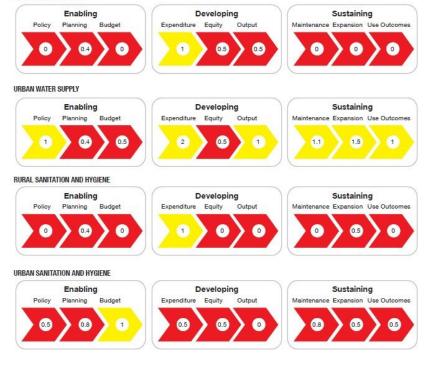
PROGRAM	TIME PERIOD	KEY POINTS
National WASH Policy Taskforce	2012 – 2015	 Key outcome from first ever national WASH conference in 2012 Government led process supported by CS Creation of Program Management Unit prior to set up of national authority Financial support from World Bank, UNICEF and European Union
Various studies	2012 – 2015	 Service Delivery Assessment (WSP) Human Resource Capacity Assessment (IWA) WASH in Urban Informal Settlements (WSP) Sustainability Assessments (WSP; WaterAid)



Service Delivery Assessment

Key findings

RURAL WATER SUPPLY



Water and Sanitation Program, 2013, Water Supply and Sanitation in Papua New Guinea Service Delivery Assessment


- Sector wide
 - Reform institutional arrangements
 - Develop comprehensive sector policy
 - Increase investment (fourfold increase)
 - Develop capacity building plan for all levels of government
 - Improve sector coordination, data collection and monitoring



Service Delivery Assessment

Key findings


RURAL WATER SUPPLY



Water and Sanitation Program, 2013, Water Supply and Sanitation in Papua New Guinea Service Delivery Assessment

- Rural
 - Establish national technical unit
 - Conduct inventory and determine functionality
 - Develop coherent sanitation and hygiene approach
 - Urban
 - Separate operator and regulator functions
 - Develop alternate sanitation technology options





Governmental Departments

- Department of National Planning & Monitoring (as Chair)
- Department of Treasury
- Independent Public Business Corporation
- National Department of Health
- Department of Implementation and Rural Development
- Department of Environment and Conservation
- Department of Provincial and Local Level Government Affairs

Utilities

- Water PNG & Eda Ranu International agencies
- WSP, World Bank & WHO


Civil Society

WaterAid, Child
 Fund & World Vision



Key strategies

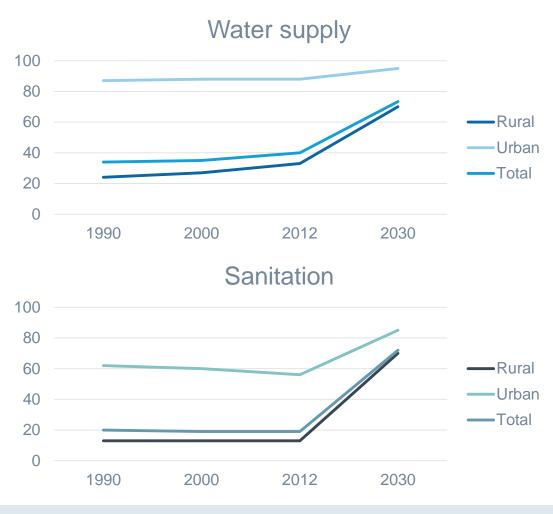
- 1. Improved sector coordination and leadership
- 2. Increased WASH sector funding
- 3. Develop and manage an effective management information system
- Improved and consistent approaches to WASH service delivery
- 5. Appropriate technology promotion
- 6. Enhanced private sector participation and partnerships
- 7. Sector capacity building and training





Other aspects of policy

- Sets definitions and minimum standards (safe, convenient, sustainable)
- Sets targets for 2030 (70% coverage for rural water and sanitation)
- Defines organisational responsibilities





Roles and responsibilities

GOVERNMENT LEVEL	INDIVIDUAL POSITIONS	RESPONSIBILITY
National GovernmentNational WASH Authority	 Governors and Members of 	 Regulation, directs financing, monitoring and evaluation
 Department of National Planning and Monitoring 	Parliament form National Government	 Set targets and budgetary allocations
 Department of Health 	 Ministers and departmental secretaries 	 Set standards and assist in service delivery at provincial level



Roles and responsibilities

GOVERNMENT LEVEL	INDIVIDUAL POSITIONS	RESPONSIBILITY
Provincial Government (22)	GovernorAdministrator	Monitoring of Provincial funding (K5 million per district)
District Development Authority (87)	 Member of Parliament CEO LLG Presidents 	Monitoring of DDA funding (K1.5 million) Programme coordination System support (sustainability?)
Local Level Government (325)	LLG PresidentLLG Manager	Monitoring of LLG funding (K100,000)
Ward (6,129)	Ward councilorWard recorder	Monitoring of projects



Triple S – Sustainable Services at Scale

Building blocks for sustainability - www.waterservicesthatlast.org

BUILDING BLOCK	Nat.	Prov.	Dist.	LLG	Comm.
Professionalization of community management				X	x
Alternative service provider options			x		x
Monitoring service delivery and sustainability		X	x		
Harmonisation and coordination	x	X	x		
Support to service providers		X			x



Triple S – Sustainable Services at Scale

Building blocks for sustainability - www.waterservicesthatlast.org

BUILDING BLOCK	Nat.	Prov.	Dist.	LLG	Comm.
Capacity support to local government	x	x	x	x	
Learning and adaptive management	X				
Asset management			X	X	
Regulation of services and providers	x	x			
Financing to cover all life-cycle costs	X	x	x	X	x



How has WaterAid been involved?

LEVEL	WATERAID'S PAST PARTICIPATION	WATERAID'S FUTURE PARTICIPATION
National	 First national WASH conference Member of Policy Taskforce Member of selection panel for National WASH Coordinator 	 Review standards and guidelines
Provincial	 Engagement with Department of Health 	 Monitoring systems and planning
District	 MoU's with District Authorities Sustainability assessment and asset register 	 Monitoring systems and planning
LLG	 MoU's with LLGs 	External support mechanisms
Community	 Organisational partnerships for the provision of service delivery 	 Preparation of Ward Development Plans
CIVIL SOCIE WATER, SAN	ITATION	Pacific Regional Learning Event 17-20 November 14

Reflection time

Small groups (6-10 people)



- People you don't know or work with directly
- 30-40 mins group work
- Nominate facilitator, recorder and presenter
- Record discussions on flipcharts
- 5 mins to report back
- 3 most significant reflections from discussion



Reflection time

Small groups (6-10 people)

- 1. What did you find most interesting about the presentation?
- 2. Has your organization had similar experiences with engaging the government (successes and challenges)?
- 3. Is there any resources that are being utilized to assist in developing the enabling environment?
- 4. Are there any gaps in knowledge / capacity about how to achieve change in the enabling environment?
- 5. Are there any recommendations for follow-up and future sharing?



The end... or just the beginning?



